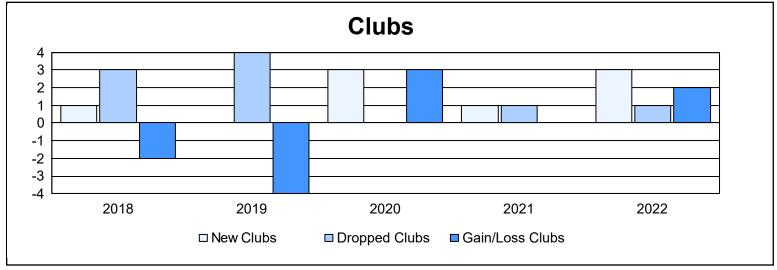
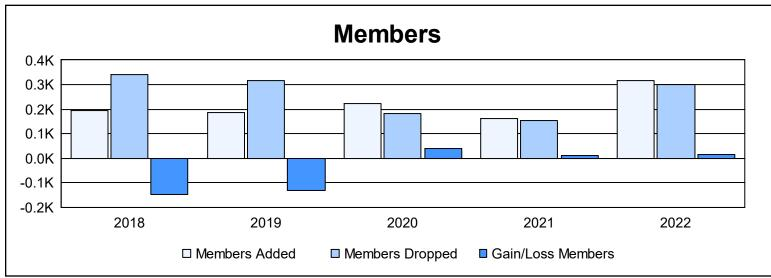
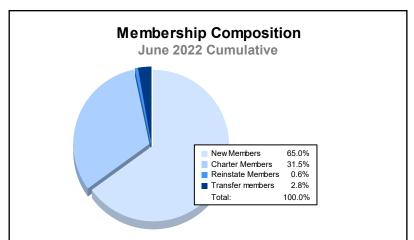
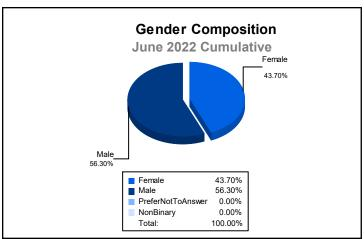
District LD 1 As of June 2022 Cumulative

Year	New Clubs	Dropped Clubs	Gain/ Loss Clubs	New Members	Charter Members	Reinstate Members	Transfer Members	Total Member Added	Total Members Dropped	Gain/ Loss Members
2017-2018	1	3	-2	123	36	32	4	195	342	-147
2018-2019	0	4	-4	159	5	17	4	185	316	-131
2019-2020	3	0	3	137	79	5	3	224	183	41
2020-2021	1	1	0	132	26	4	1	163	154	9
2021-2022	3	1	2	206	100	2	9	317	300	17
Average	2	2	0	151	49	12	4	217	259	-42









MBR0065 Page 2 of 2 10/11/2022 7:47:02AM